

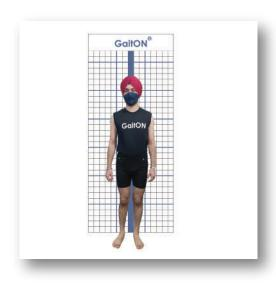


# Posture Analysis

GaitON° is trusted by 500+ clinicians globally for gait & posture analysis Is your center GaitON ready?

# **WORKFLOW**

### A 3 step process to complete a biomechanical assessment



### 1. CAPTURE

Capture the patient's motion from multiple views using cameras.

### 2. ANALYZE

Analyse the motion using GaitON's inbuilt protocols.

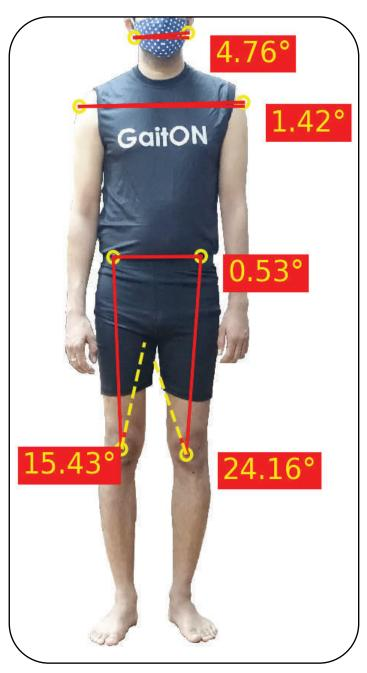


# Powered by Cotton YOUR LOGO ATTENDATION LOG Point 18 | Delication of Text | Delication | Deli

### 3. REPORT

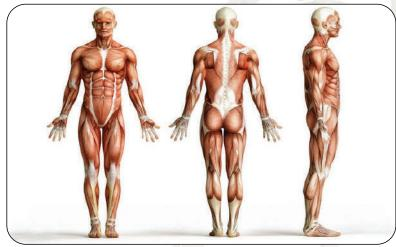
Export the analysis results to well organised and print ready reports.

# **POSTURE ANALYSIS**



GaitON's posture analysis protocol identifies key postural deviations from multiple views & exports all data to a report.

### **VIEWS ANALYZED**



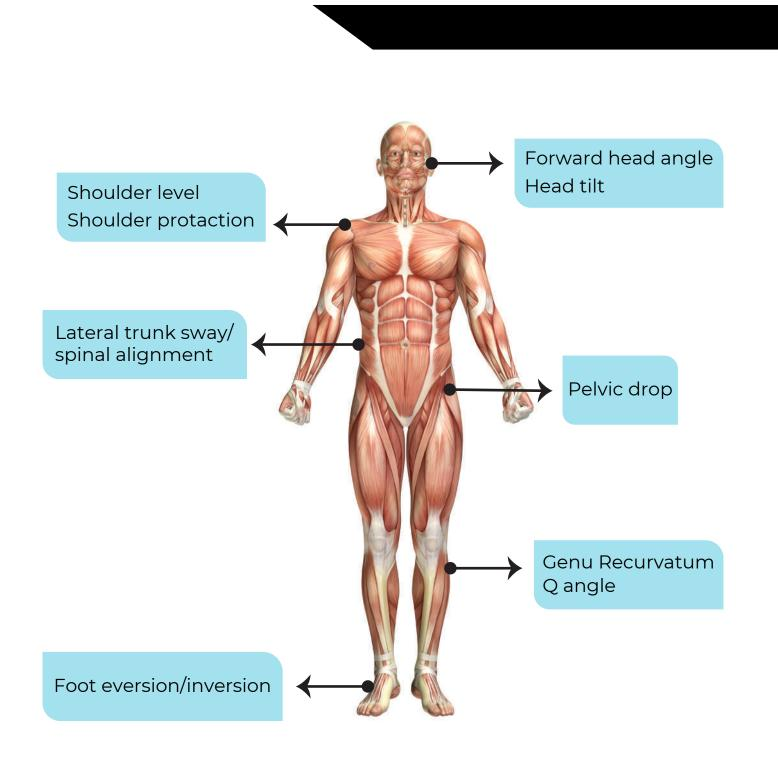
**ANTERIOR. POSTERIOR. LATERAL** 

TIME PER ANALYSIS

5 MINUTES

### **KEY DATA MEASURED**

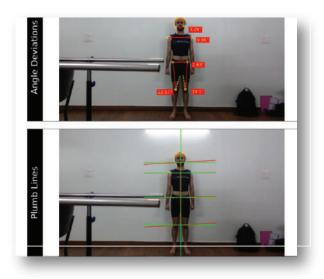
GaitON's posture analysis protocol analyses the upper & lower body posture of the patient from anterior, posterior & lateral views.



### **POSTURE REPORTS: KEY FEATURES**

Inbuilt reference values for an accurate diagnosis.


**Comparison** of left & right extremity posture.



Representation of **postural deviations** through angles & plumb lines.

Automatic **documentation** of all postural deviations.

**Pre & Post Assessment** of posture after any surgical/rehab intervention.



# **REFERENCES**







**BSF** 







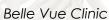




Hawai'i Pacific University



Amrita Hospital











Col(Dr) Rana K Chengappa Sports Medicine & Ortho Rehab

Perfect Bounce

Delhi Foot

Sporting Ethos

# GaitON® by auptimo

For a free demo of GaitON, reach out to us at:

E: info@auptimo.com M: +91-8920-8398-62